250 WATT TVS COMPONENT



DESCRIPTION

The PAM21SC790501H is a transient voltage suppressor array designed to protect automotive applications. This device is available in a unidirectional configuration with a working voltage of 5.0V and a minimum breakdown voltage of 6.0V. The PAM21SC790501H is rated at 250W peak pulse power ($8/20\mu$ s), which is sufficient protection for tertiary type lightning threats at key interface locations.

The PAM21SC790501H is ideally suited to protect data I/O ports against ESD and EFT. This device meets the requirements of IEC 61000-2 and IEC 61000-4-4. Packaged in a SC-79 configuration, this device can be substituted for similar 0803 outlines.

FEATURES

- Compatible with IEC 61000-4-2 (ESD): Air 15kV, Contact 8kV
- Compatible with IEC 61000-4-4 (EFT): 40A, 5/50ns
- 250 Watts Peak Pulse Power per Line (tp = 8/20µs)
- Cable Discharge Event (CDE) Protection
- Replacement for MLV (0803)
- One Unidirectional Line of Protection
- Unidirectional Configuration
- RoHS Compliant
- REACH Compliant

MECHANICAL CHARACTERISTICS

- Molded JEDEC SC-79 Package
- Approximate Weight: 2 milligrams
- Lead-Free Pure-Tin Plating (Annealed)
- Solder Reflow Temperature:

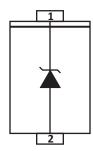
Pure-Tin - Sn, 100: 260-270°C

- 8mm Tape and Reel Per EIA Standard 481
- Flammability Rating UL 94V-0

APPLICATIONS

• Automotive Applications

PIN CONFIGURATION



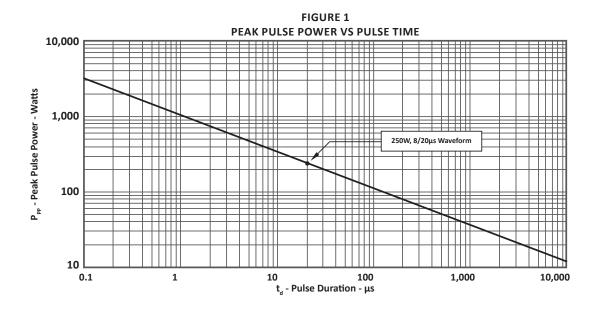
TYPICAL DEVICE CHARACTERISTICS

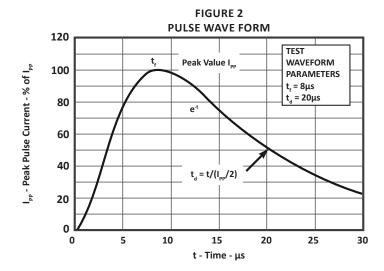
MAXIMUM RATINGS @ 25°C Unless Otherwise Specified							
PARAMETER	SYMBOL	VALUE	UNITS				
Peak Pulse Power (tp = 8/20μs) - See Figure 1	P _{pp}	250	Watts				
Peak Pulse Current (tp = 8/20μs)	I _{pp}	16	Amps				
Operating Temperature	T _A	-55 to 150	°C				
Storage Temperature	T _{stg}	-55 to 150	°C				
Soldering Temperature for 10 seconds	T _L	265	°C				

ELECTRICAL CHARACTERISTICS PER LINE @ 25°C Unless Otherwise Specified										
PART NUMBER	DEVICE MARKING									
		V _{wм} VOLTS	@ 1mA V _(BR) VOLTS	@ 100mA V _F VOLTS	@ I _p = 5A V _c VOLTS	(1.5. 2) @ I _p = 16A V _c VOLTS	@V _{wм} Ι _D μΑ	@0V, 1MHz C pF		
PAM21SC790501H	U5	5.0	6.0	0.8	9.8	12.5	5	120		

05366.R0 1/12 Page 2 <u>www.protekdevices.com</u>

TYPICAL DEVICE CHARACTERISTICS





05366.R0 1/12 Page 3 <u>www.protekdevices.com</u>

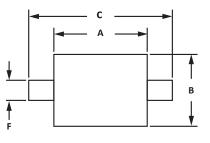


SC-79 PACKAGE INFORMATION

OUTLINE DIMENSIONS								
DIM	MILLIN	IETERS	INCHES					
ווועו	MIN	MAX	MIN	MAX				
А	1.10	1.30	0.043	0.049				
В	0.70	0.90	0.028	0.035				
С	1.50	1.70	0.059	0.066				
D	0.50	0.70	0.020	0.028				
Е	0.08 0.20		0.003	0.008				
F	0.30	BSE	0.012	2 BSE				

NOTES

- 1. Dimensioning and tolerances per ANSI Y14.M, 1985.
- 2. Controlling dimension: millimeters.
- 3. Dimensions are exclusive of mold flash and metal burrs.

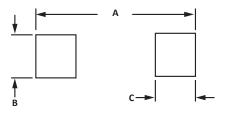




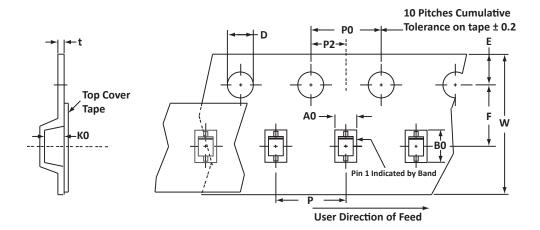
PAD LAYOUT DIMENSIONS								
MILLIN	IETERS	INCHES						
MIN	MAX	MIN	MAX					
1.85	2.03	0.070	0.080					
0.38	0.64	0.015	0.025					
0.25	0.51	0.010	0.020					
	MILLIN MIN 1.85 0.38	MILLIMETERS MIN MAX 1.85 2.03 0.38 0.64	MILLIMETERS INC MIN MAX MIN 1.85 2.03 0.070 0.38 0.64 0.015					

NOTES

1. Controlling dimension: millimeters



TAPE AND REEL



SPECIFICATIONS												
REEL DIA.	TAPE WIDTH	A0	В0	ко	D	E	F	W	P0	P2	Р	tmax
178mm (7")	8mm	1.00 ± 0.10	1.95 ± 0.05	0.075 ± 0.05	1.50 ± 0.10	1.75 ± 0.10	3.50 ± 0.05	8.00 ± 0.30	4.00 ± 0.10	2.00 ± 0.05	4.00 ± 0.10	0.25

NOTES

- 1. Dimensions are in millimeters.
- 2. Surface mount product is taped and reeled in accordance with EIA-481.
- 3. Empty pocket between sprocket holes.
- 4. Suffix T73 = 7" Reel 3,000 pieces per 8mm tape.
- 5. Marking on Part marking code (see page 2) and polarity band

Package outline, pad layout and tape specifications per document number 06037.R3 8/10.

ORDERING INFORMATION								
BASE PART NUMBER LEADFREE SUFFIX TAPE SUFFIX QTY/REEL REEL SIZE TUBE QT								
PAM21SC790501H	N/A	-T73	3,000	7"	n/a			
This device is only available in a Lead-Free configuration.								

05366.R0 1/12 Page 5 <u>www.protekdevices.com</u>

COMPANY INFORMATION

COMPANY PROFILE

ProTek Devices, based in Tempe, Arizona USA, is a manufacturer of Transient Voltage Suppression (TVS) products designed specifically for the protection of electronic systems from the effects of lightning, Electrostatic Discharge (ESD), Nuclear Electromagnetic Pulse (NEMP), inductive switching and EMI/RFI. With over 25 years of engineering and manufacturing experience, ProTek designs TVS devices that provide application specific protection solutions for all electronic equipment/systems.

ProTek Devices Analog Products Division, also manufactures analog interface, control, RF and power management products.

CONTACT US

Corporate Headquarters

2929 South Fair Lane Tempe, Arizona 85282 USA

By Telephone

General: 602-431-8101 Sales: 602-414-5109

Customer Service: 602-414-5114

By Fax

General: 602-431-2288

By E-mail:

Sales: sales@protekdevices.com

Customer Service: service@protekdevices.com
Technical Support: support@protekdevices.com

Web

www.protekdevices.com www.protekanalog.com

COPYRIGHT © ProTek Devices 2012 - This literature is subject to all applicable copyright laws and is not for resale in any manner.

SPECIFICATIONS: ProTek reserves the right to change the electrical and or mechanical characteristics described herein without notice

DESIGN CHANGES: ProTek reserves the right to discontinue product lines without notice and that the final judgement concerning selection and specifications is the buyer's and that in furnishing engineering and technical assistance. ProTek assumes no responsibility with respect to the selection or specifications of such products. ProTek makes no warranty, representation or guarantee regarding the suitability of its products for any particular purpose, nor does ProTek assume any liability arising out of the application or use of any product or circuit and specifically disclaims any and all liability without limitation special, consequential or incidental damages.

LIFE SUPPORT POLICY: ProTek Devices products are not authorized for use in life support systems without written consent from the factory